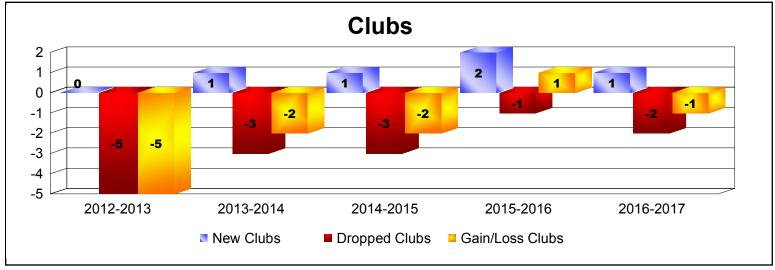
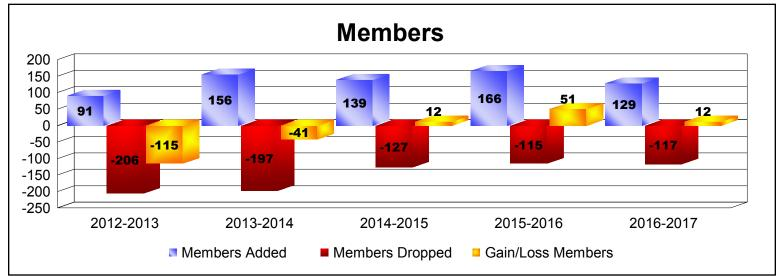
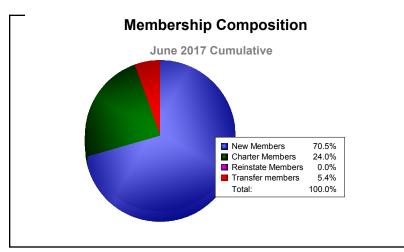
District 118 E

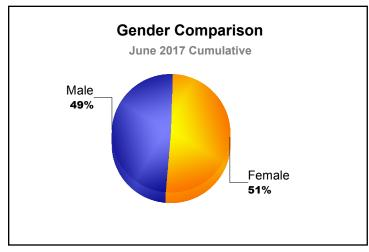
As of June 2017 Cumulative

Year	New Clubs	Dropped Clubs	Gain/ Loss Clubs	New Members	Charter Members	Reinstate Members	Transfer Members	Total Member Added	Total Members Dropped	Gain/ Loss Members
2012-2013	0	-5	-5	55	4	21	11	91	-206	-115
2013-2014	1	-3	-2	84	46	22	4	156	-197	-41
2014-2015	1	-3	-2	96	29	5	9	139	-127	12
2015-2016	2	-1	1	99	56	8	3	166	-115	51
2016-2017	1	-2	-1	91	31	0	7	129	-117	12
Average	1	-3	-2	85	33	11	7	136	-152	-16









MBR0065 Page 1 of 1 7/21/2017 12:53:29PM